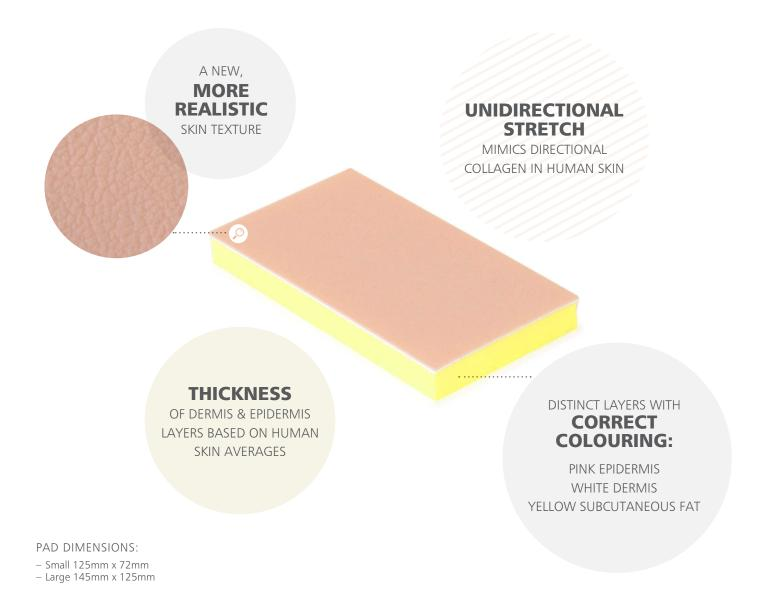


NEW, IMPROVED **SKIN PADS**

Suturing is a core skill in medical education, taught in early postgraduate medicine or in some undergraduate medicine courses. Suturing is also a key skill for postgraduate nursing and paramedics.

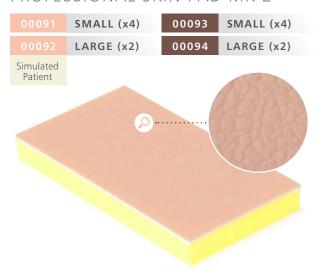
The Limbs & Things Skin Pads have three layers to provide more realistic training and enable training in more advanced suturing, such as subcuticular undermining and subcuticular suturing.



Learning has never been more lifelike

limbsandthings.com

PROFESSIONAL SKIN PAD MK 2



An advanced 3 layer skin pad for demonstrating and practising a variety of incisions and a wide range of suturing techniques.

- Incisions: linear, ellipse, flaps, shaped Subcuticular suturing
- Subcuticular undermining
- Simple and advanced interrupted suturing techniques
- Continuous suturing
- Stapling
- Use of adhesive strips





LIPOMA PAD



For practising the full lipoma removal procedure. 3 layer skin: epidermis, dermis and subdermal layer. Pad contains 2 lipomas.


- Designing the incision
- Marking out the lipoma
- Incising the skin
- Removal Closure

• Blunt dissection





SEBACEOUS CYST PAD



For practising the full sebaceous cyst removal procedure. A 2 layer skin pad with epidermis and subdermal layer. Contains 2 cysts.

- Marking out the cyst
- Planning and marking the ellipse
- Incising the skin
- Sharp dissection
- Blunt dissection
- Management of a burst cyst
- Removal
- Closure





FOR MORE INFORMATION OR TO ORDER

T: 00 44 (0)117 311 0500 **E:** sales@limbsandthings.com limbsandthings.com