

USER GUIDE





ADVANCED
TRAINING IN
LAPAROSCOPIC
SUTURING
(ATLAS)





LEARN MORE AT

limbsandthings.com

INDEX

PACKAGE SUPPLIED	3
TEST CERTIFICATION	4
SAFETY & CLEANING INSTRUCTIONS	7
SET UP	8
ATTACHING THE TROCARS	8
ATTACHING THE FRAME	9
ASSEMBLING THE TRAINER BOX	9
SETTING UP THE CAMERA	10
SETTING UP THE TASKS	12

TRAINER SETS AVAILABLE









PACKAGE SUPPLIED

TASK KIT

Each product below is included in the 'Task Kit', but can be purchased separately if required using the product codes below

TRAINER JIGS







TASK PAD CONSUMABLES







REPLACEMENTS









EC DECLARATION OF CONFORMITY

In accordance with ISO IEC 17050-1: 2010

We at

Limbs & Things Ltd

of

Sussex Street, St. Philips, Bristol, BS2 0RA

Declare under our sole responsibility that the product described below:

Brand and Model	ATLAS (Advanced Training in Laparoscopic Suturing) Trainer,
Name	Part numbers: 50400, 50401, 50402, 50403, 50404, 50405, 50406,
	50407, 50408, 50409, 50410 & 50411

Has been tested and is in conformity with the following standards:

SUBJECT	STANDARD
	LVD Directive – 2014/35/EU
Electrical Safety	EN 61010: 2010 + A1:2019 Clause
	5,6,7,8,9,10,11,12,13,14,15,16 & 17
Electromognotic	EMC Directive – 2014/30/EU
Electromagnetic	Conducted emissions:
Compatibility	EN 55011:2009 + A1:2010
	Radiated emissions:
	EN 55011:2009 + A1:2010
	Voltage Fluctuations (Composite Video and USB Mode):
	EN 61000-3-3:2013
	Electrostatic Discharge (Composite Video and USB Mode)
	EN 61000-4-2:2009
	EFT/Bursts (Composite Video and USB Mode)
	EN 61000-4-4:2004 + A1:2010
	Surge Immunity (Composite Video and USB Mode)
	EN 61000-4-5:2006
	Conducted Immunity (Composite Video and USB Mode)
	EN 61000-4-6:2009
	Dips & Interruptions (Composite Video and USB Mode)
	EN 61000-4-11:2004
Radio performance	N/A
RoHS	RoHS - Directive 2011/65/EU, as amended (by Directive
	2015/863)

I hereby declare that the equipment named above has been designed to comply with the relevant sections of the above referenced Standards.

Signed Nick Hull

Position Managing Director

Location Limbs & Things, Bristol, England

Signature .

Date

7 September 2021



DECLARATION OF CONFORMITY

We at

Limbs & Things Ltd

of

Sussex Street, St. Philips, Bristol, BS2 0RA

Declare under our sole responsibility that the product described below:

Brand and Model Name	ATLAS (Advanced Training in Laparoscopic Suturing)
	Trainer, Part numbers: 50400, 50401, 50402, 50403, 50404,
	50405, 50406, 50407, 50408, 50409, 50410 & 50411

Has been tested and is in conformity with the following standards:

Technical regulations	FCC CFR47 Part 15:107 & 15: 109 Class B limits
Test laboratory	Kiwi Electrical Compliance Unit 8 Woodfieldside Business Park Pontllanfraith Blackwood United Kingdom NP12 2DG
Test report number	R20-5155
Test report date	07 th April 2020

Signed Nick Hull

Position Managing Director

Location Limbs & Things, Bristol, England

Signature .

Date

7 September 2021



Limbs & Things Ltd

DECLARATION OF CONFORMITY

In accordance with UK Government Guidance

We at

Limbs & Things Ltd

of

Sussex Street, St. Philips, Bristol, BS2 0RA

Declare under our sole responsibility that the product described below:

Brand and Model Name	ATLAS (Advanced Training in Laparoscopic Suturing) Trainer, Part numbers: 50400, 50401, 50402, 50403,50404,50405,50406,
	50407, 50408, 50409, 50410 & 50411

Has been tested and is in conformity with the following standards:

SUBJECT	STANDARD
Electrical Safety	LVD Directive – 2014/35/EU EN 61010: 2010 + A1:2019 Clause 5,6,7,8,9,10,11,12,13,14,15,16 & 17
Electromagnetic	EMC Directive – 2014/30/EU
Compatibility	Conducted emissions:
	EN 55011:2009 + A1:2010
	Radiated emissions:
	EN 55011:2009 + A1:2010
	Voltage Fluctuations (Composite Video and USB Mode):
	EN 61000-3-3:2013
	Electrostatic Discharge (Composite Video and USB Mode)
	EN 61000-4-2:2009
	EFT/Bursts (Composite Video and USB Mode)
	EN 61000-4-4:2004 + A1:2010
	Surge Immunity (Composite Video and USB Mode)
	EN 61000-4-5:2006
	Conducted Immunity (Composite Video and USB Mode)
	EN 61000-4-6:2009
	Dips & Interruptions (Composite Video and USB Mode)
	EN 61000-4-11:2004
Radio performance	N/A
RoHS	RoHS - Directive 2011/65/EU, as amended (by Directive 2015/863)

I hereby declare that the equipment named above has been designed to comply with the relevant sections of the above referenced Standards.

Signed

Nick Hull

Signature ..!

Position

Managing Director

Location

Limbs & Things, Bristol, England

Date

09 JUNE 2021



READ THE SAFETY INSTRUCTIONS CAREFULLY BEFORE USING YOUR ATLAS TRAINER SETS

DO's



Follow all instructions. Keep these instructions. Heed all warnings.

The product must be used by appropriately trained adults only.



Do not use the product near water, this product contains electronics.





Only use this product indoors.

Clean the product with a damp soft cloth or sponge.



If a product is damaged or worn, it should be repaired by Limbs & Things. To arrange this, please contact your point of purchase who will be able to provide a repair quote.



Do not use any attachments other than those supplied by the manufacturer.

DON'Ts

on this product.

Do not install near any heat sources,

do not expose the product to flames

Do not use flammable solvents near or

or use near naked flame sources.

Do not disassemble the product or attempt to repair a faulty unit, please return the product to Limbs & Things for assessment and repair.





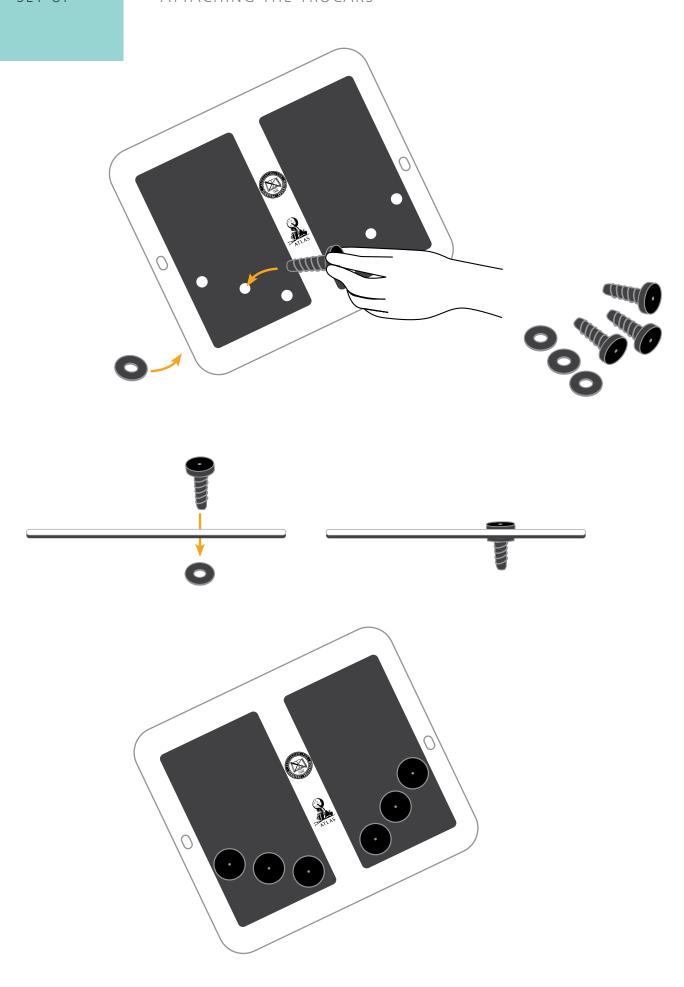
The product is not a toy and must not be used by children or untrained staff.

STORAGE & TRANSPORTATION

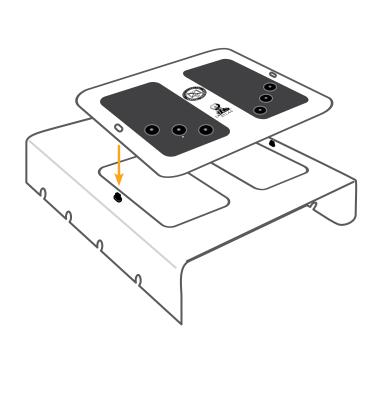


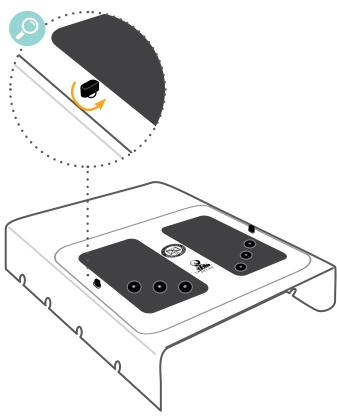
Always ensure that the products are properly packed and secured during transportation and storage in order to prevent personal injury or damage to the product.

ATTACHING THE TROCARS

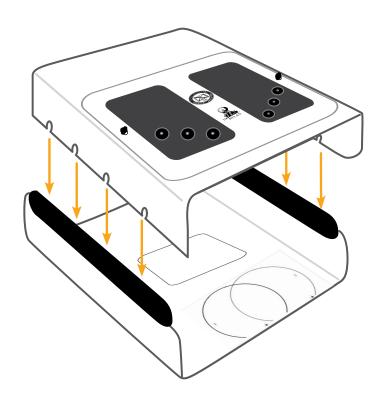


ATTACHING THE FRAME






ASSEMBLING THE TRAINER BOX



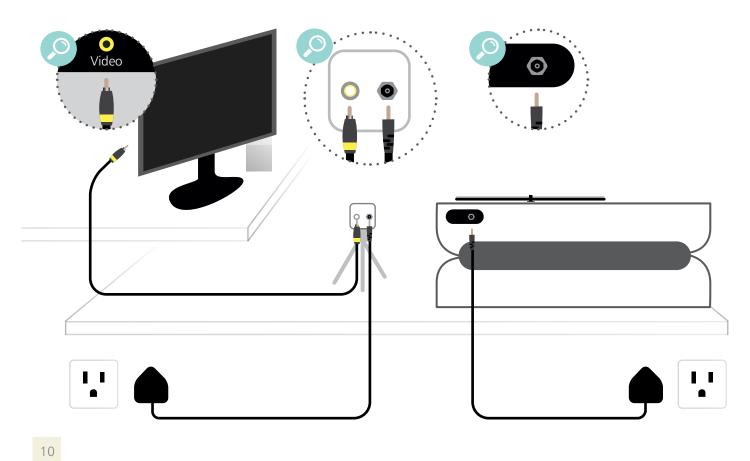


SET UP

SETTING UP THE CAMERA



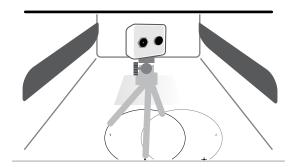
Connecting the camera



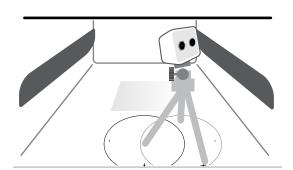
SETTING UP THE CAMERA

Positioning the camera

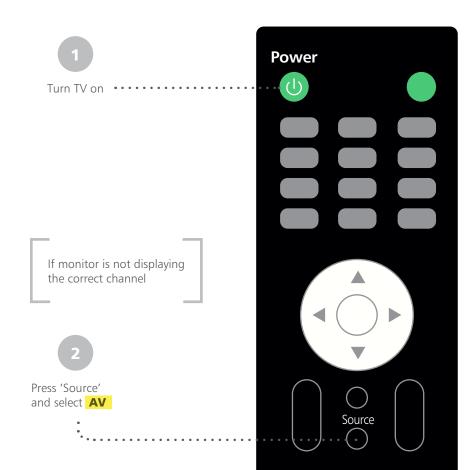
Position #1



Position #2



Setting up the TV





After a few seconds the AV channel will display the camera view

SET UP

SETTING UP THE TASKS















INSTRUMENTS AVAILABLE FOR PURCHASE

Maryland Dissector

Endoscissors

Needle Driver

50384



Part No: 965-512