

USER GUIDE





FEMALE CATHETERIZATION TRAINER

This product is available in light and dark skin tones

60851

60869

FOR MORE SKILLS TRAINING PRODUCTS VISIT

limbsandthings.com

INDEX

| PACKAGE SUPPLIED | 3 |
|--------------------------------|---|
| | |
| SAFETY & CLEANING INSTRUCTIONS | 4 |
| | |
| SET UP | 5 |
| PLACING PELVIC SHELL | 5 |
| ASSEMBLING THE WATER SYSTEM | 6 |
| • EMPTYING WATER | 8 |
| • REASSEMRLY | 9 |

TAKE A LOOK AT OUR **VIDEO**



VISIT THE WEBSITE limbsandthings.com

OR YOUTUBE CHANNEL youtube.com/limbsandthings

PACKAGE SUPPLIED

Female Catheterization Module Water System Pelvic Shell & Stand 60875 60893 60881 Antifungal Agent (Milton) Aseptic Catheterization Sleeves (x2) Lubricant Gel with Syringe 50185 60862 60892 Junulun Lubricant **Gel** Water Extension Tubing Plastic Kidney Dish 14 French Foley Catheter 60867 ART mat 60131



READ THE SAFETY INSTRUCTIONS CAREFULLY BEFORE USING YOUR CATHETERIZATION TRAINER

DO's



Follow all instructions. Keep these instructions. Heed all warnings.

Only use attachments/accessories specified by Limbs & Things.



Refer all servicing to qualified service personnel. Servicing is required when the apparatus has been damaged.

Wear gloves at all times and remove all jewellery items. Sharp surfaces such as finger nails and rings can lead to damage of silicone parts.



Use lubrication when inserting catheter.

Use only the Milton Antifungal agent supplied to sterilize water.



Use 14 French Foley catheter (male length).

Drain all water from the product and clean with a damp soft cloth or sponge, using only warm water with mild detergent.



DON'Ts



Do not install near any heat sources, do not expose the product to flames or use near naked flame sources. Do not use flammable solvents near or on this product.

Do not set up the product near electrical appliances or items damaged by water.





Do not leave catheters inserted in the Trainer.

Do not attempt to remove a catheter which has an inflated balloon.





Do not use anaesthetic gel – use mock gel supplied with trainer.

Do not disassemble the product or attempt to repair a faulty unit, please return the product to Limbs & Things for assessment and repair.



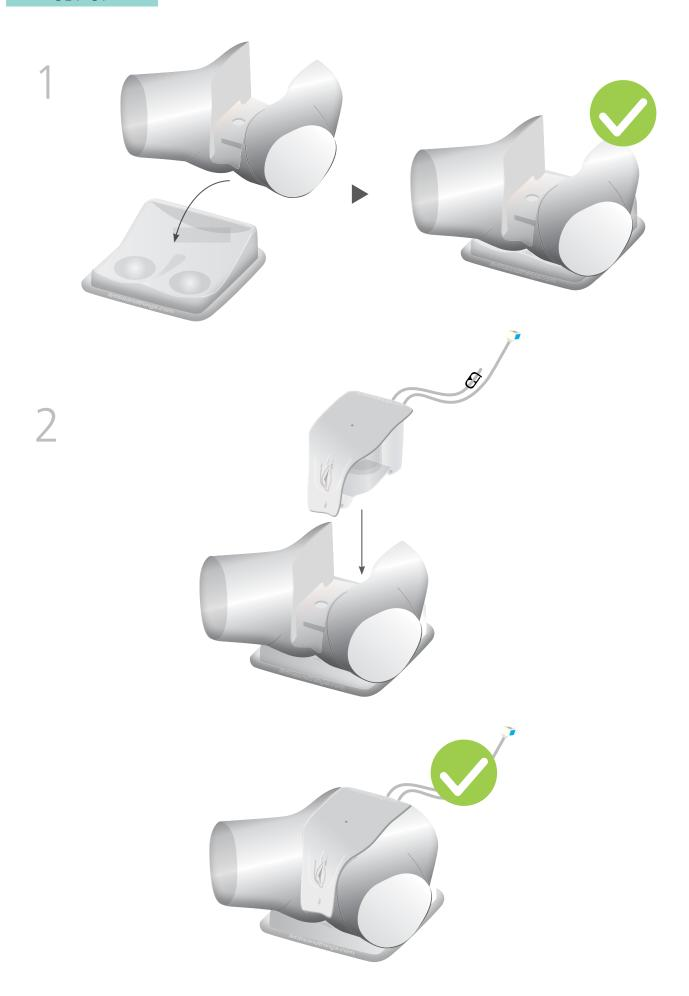


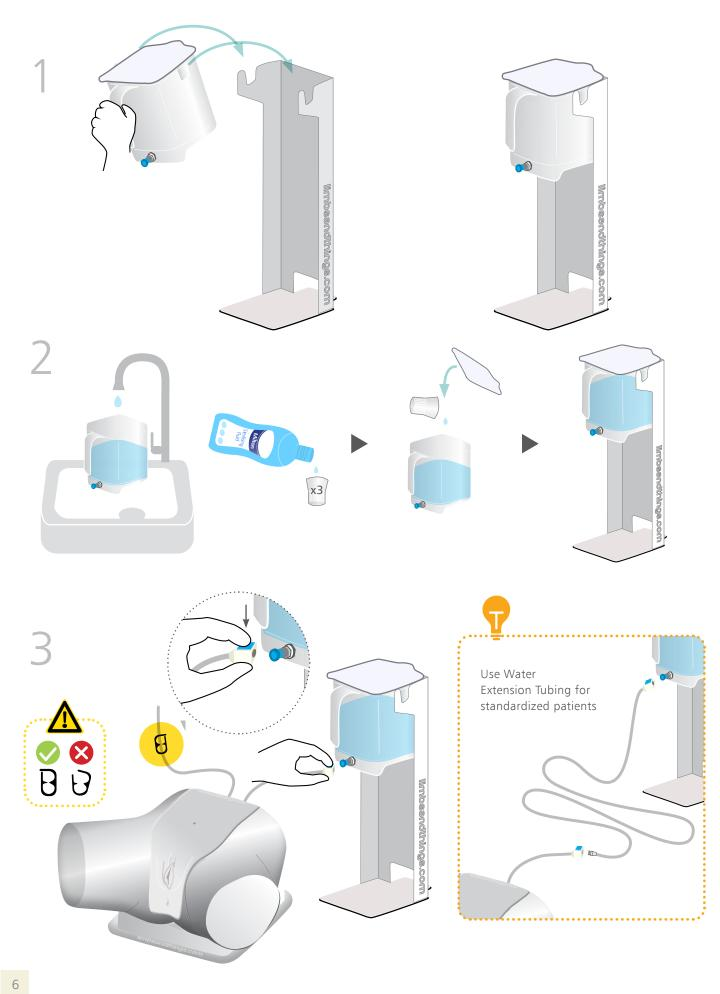
Do not leave trainer set up with water in. Disassemble & clean after every use.

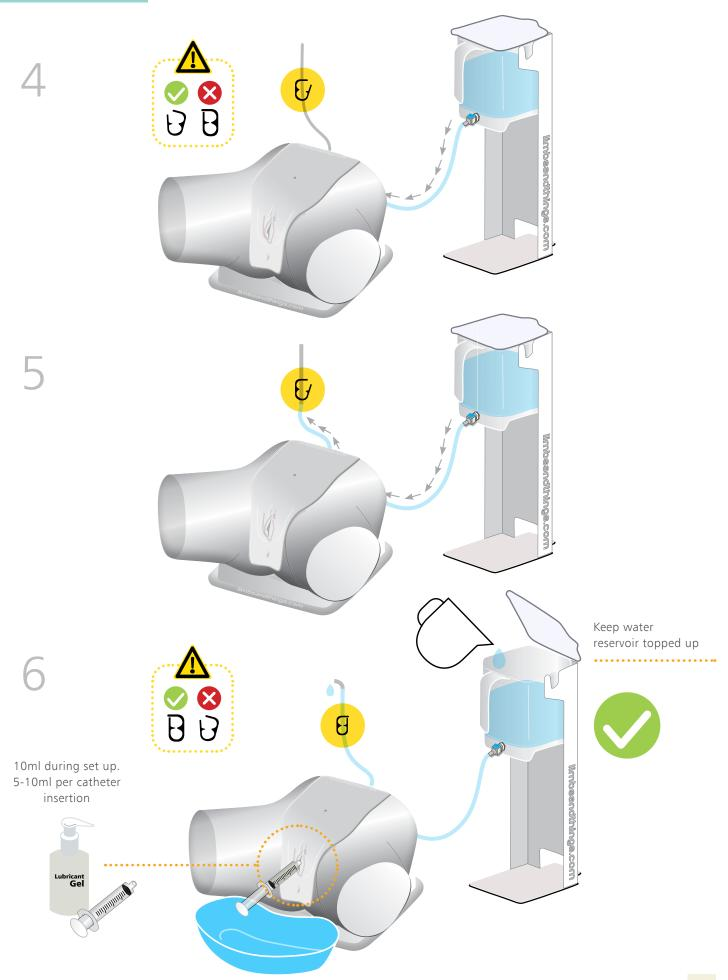
STORAGE & TRANSPORTATION

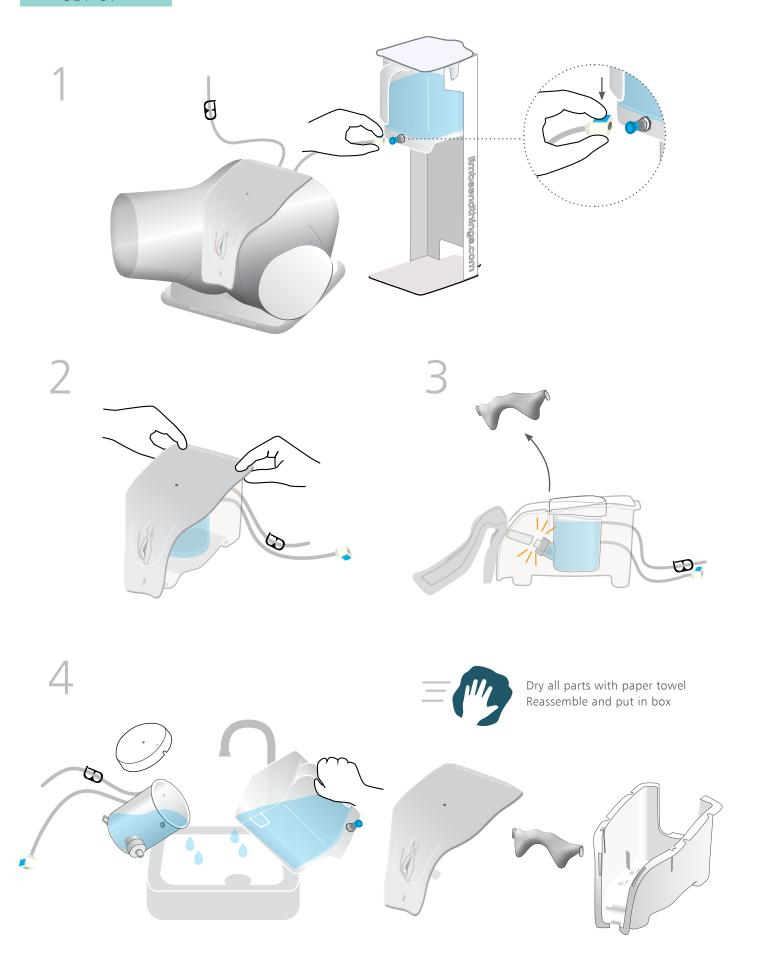


Always ensure that the product is properly packed and secured during transportation and storage in order to prevent personal injury or damage to the product.



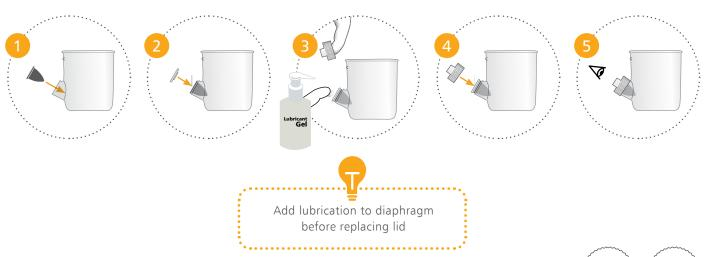






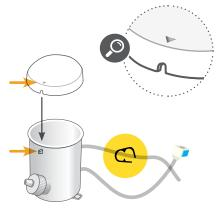
1

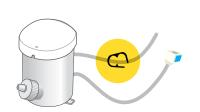




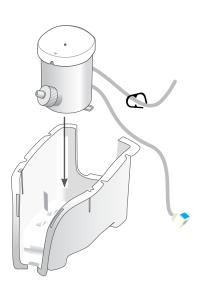


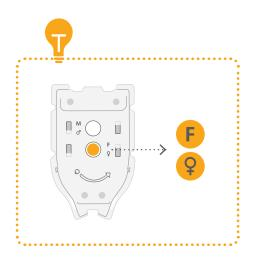


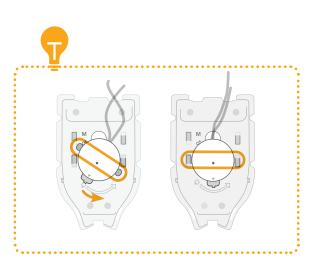




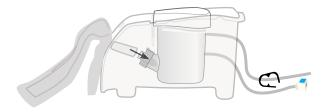
3



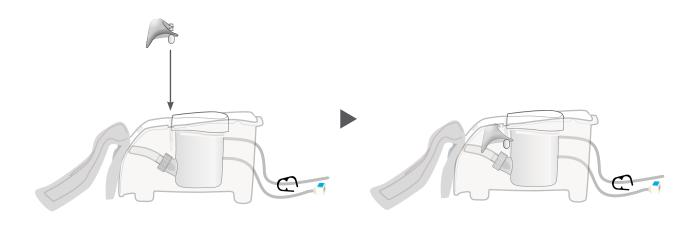


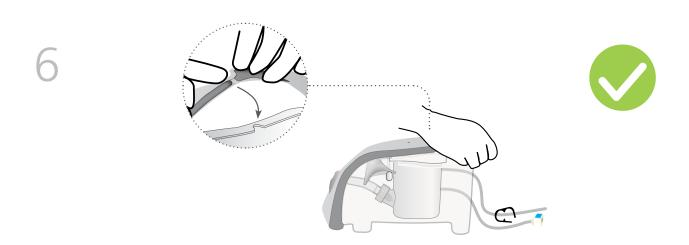


4

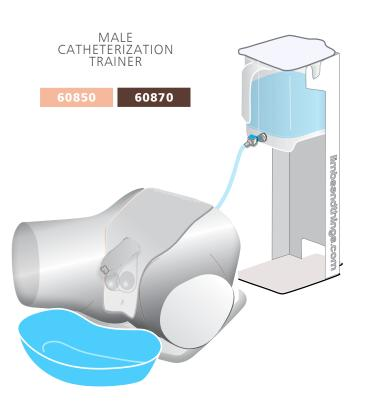


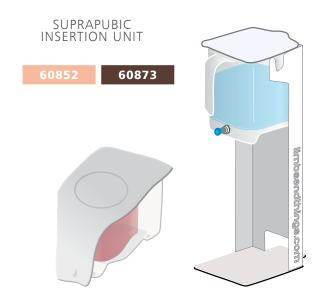
5





YOU MAY ALSO BE INTERESTED IN...









Part No: 965-509