

USER GUIDE



ULTRASOUND EPIDURAL & LUMBAR PUNCTURE MODEL

This product is available in light and dark skin tones



FOR MORE SKILLS TRAINING PRODUCTS VISIT

limbsandthings.com

Sussex Street, St Philips, Bristol, BS2 ORA, UK | sales@limbsandthings.com | +44 (0) 117 311 0500

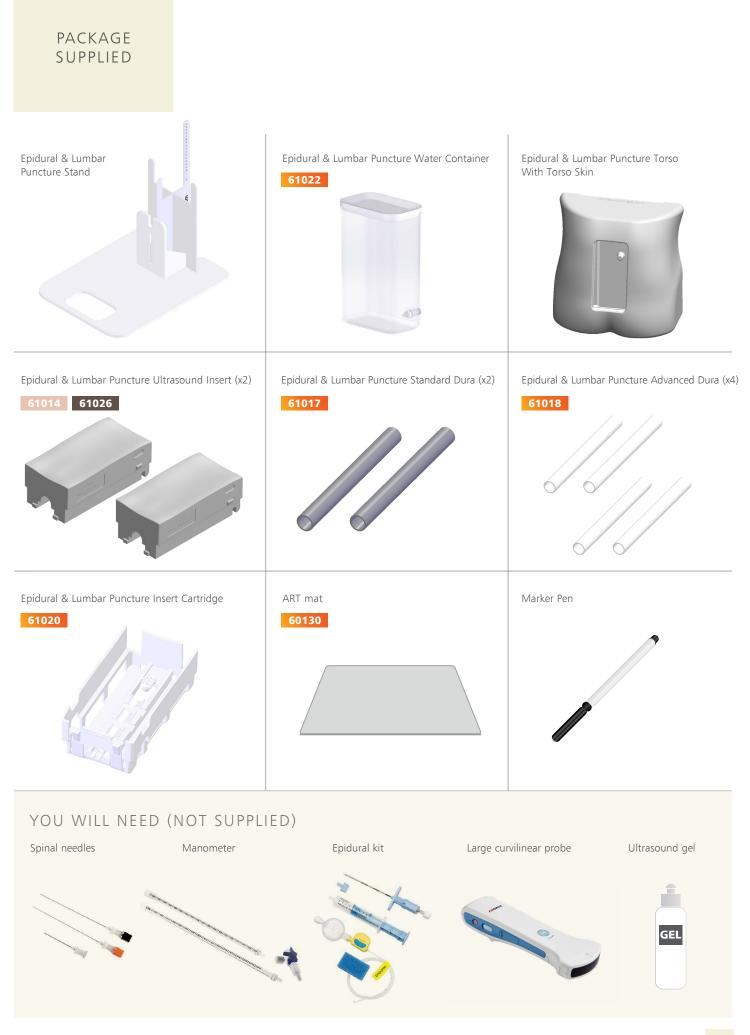
PACKAGE SUPPLIED	3
SAFETY & CLEANING INSTRUCTIONS	4
SET UP	5
• STAND	5
CARTRIDGE	7
• DURA	10
CARE & MAINTENANCE	11

TAKE A LOOK At our **Video**



VISIT THE WEBSITE limbsandthings.com

OR YOUTUBE CHANNEL youtube.com/limbsandthings



SAFETY & CLEANING INSTRUCTIONS

READ THE SAFETY INSTRUCTIONS CAREFULLY BEFORE USING YOUR ULTRASOUND EPIDURAL & LUMBAR PUNCTURE TRAINER

DO's



Follow all instructions. Keep these instructions. Heed all warnings.

Only use attachments/accessories specified by Limbs & Things.







Use gloves while using the ultrasound model. Wash your hands after handling the Ultrasound Insert, especially before eating.

Drain all water from the product and clean with a damp soft cloth or sponge, using only warm water with mild detergent.







Do not install near any heat sources, do not expose the product to flames or use near naked flame sources. Do not use flammable solvents near or on this product.

Do not disassemble the product or attempt to repair a faulty unit, please return the product to Limbs & Things for assessment and repair.





Do not allow young children to use this product.

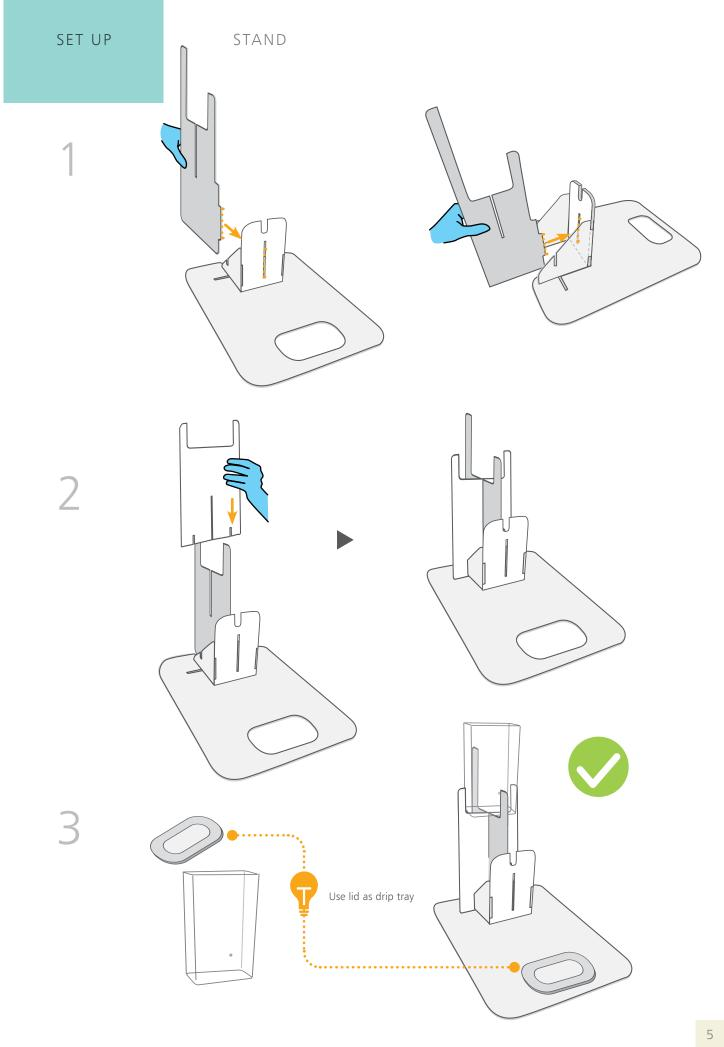
Do not use the Epidural & Lumbar Puncture Fat Pad or Skin Pad with the Ultrasound Insert. These are available as replacement parts for the palpation only models. They are not compatible with ultrasound.

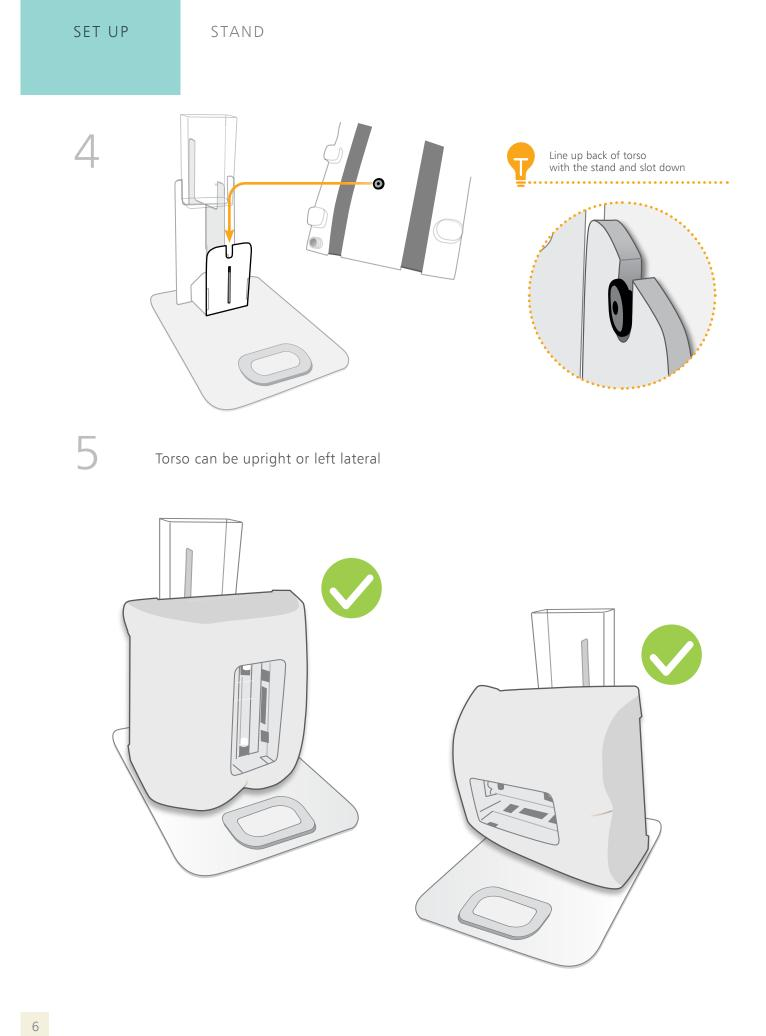


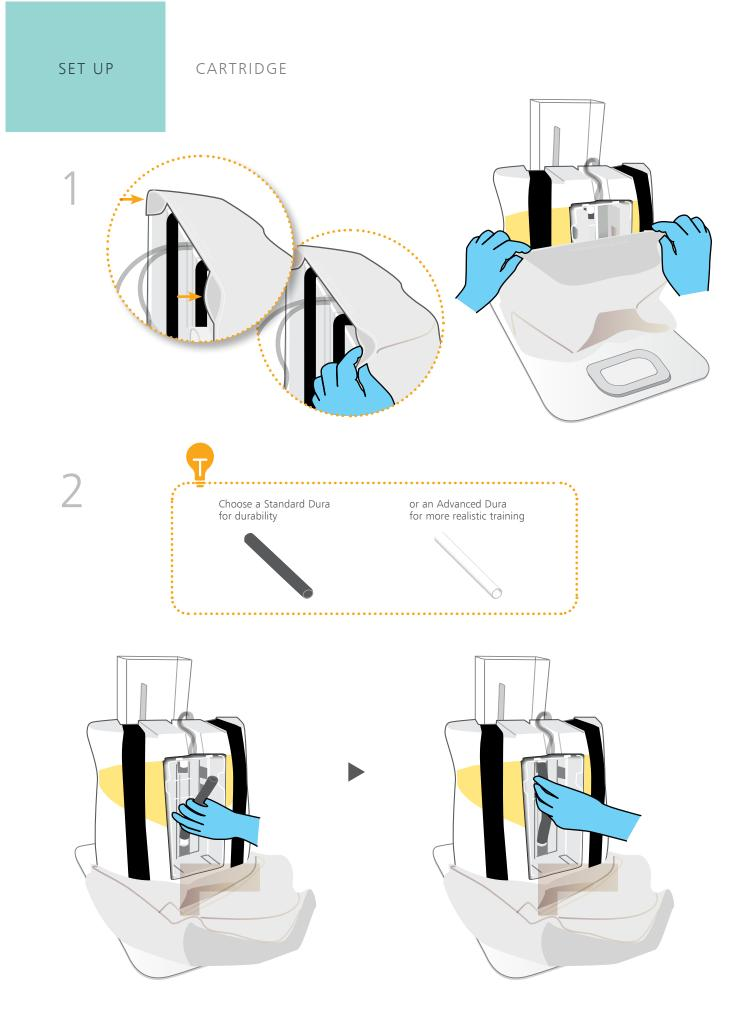
STORAGE & TRANSPORTATION



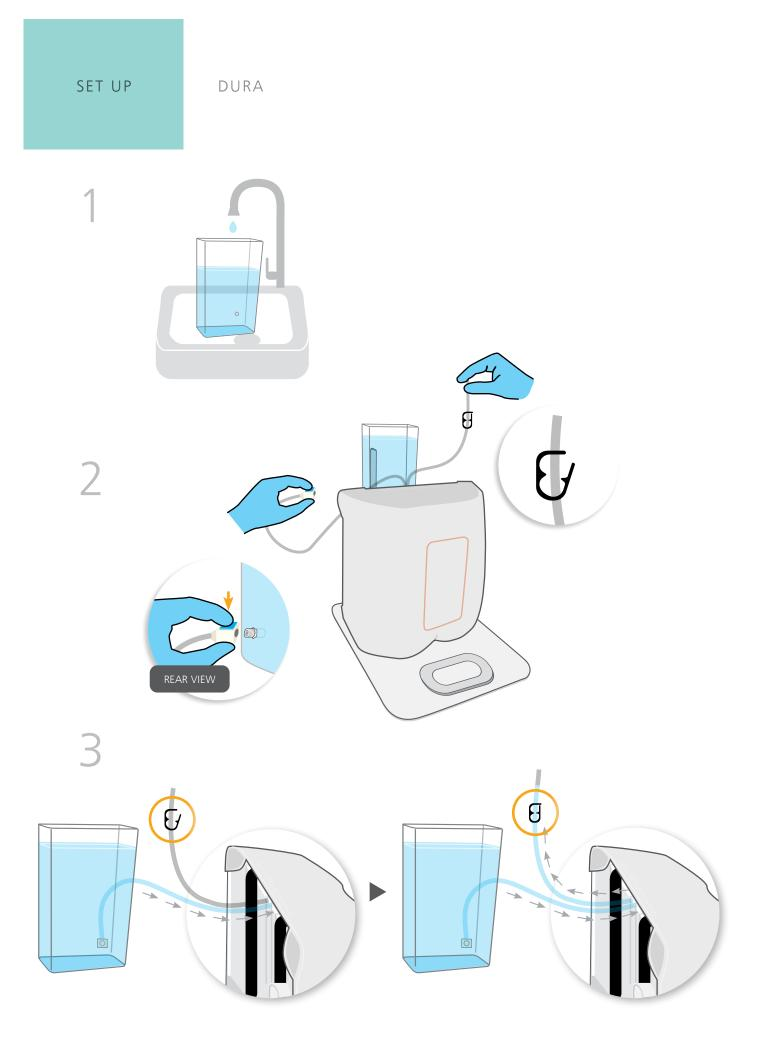
Always ensure that the products are properly packed and secured during transportation and storage in order to prevent personal injury or damage to the product.









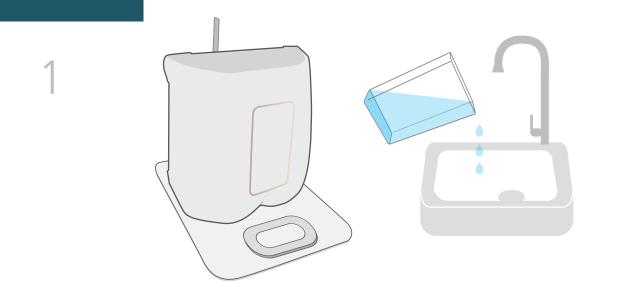


SET UP

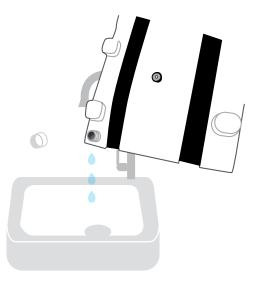


.



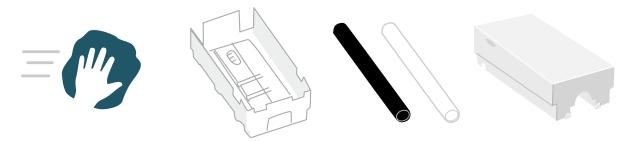








Dry all the parts with paper towel





YOU MAY ALSO BE INTERESTED IN...

SONON ULTRASOUND IMAGING SYSTEM CONVEX

HC300C



PARACENTESIS TRAINER

60100 60111





Part No: 365-026

Issue 02, October 2023 © 2023 Limbs & Things