limbs& things

PROMPT FLEX RANGE

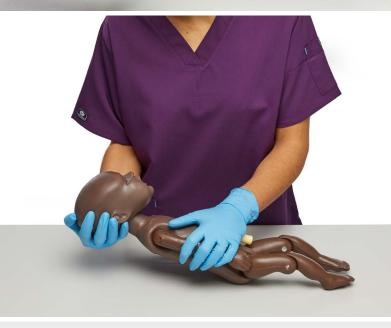
Designed with, and used by leading worldwide Clinicians. The cost effective, modular nature of the **Birthing Simulator - PROMPT Flex** allows the training and practice of birthing, both normal and difficult, along with several maternal emergencies.

Used with Simulated patients, the key skill of communication can be practiced.

Multiple studies show positive outcomes through improved teamwork after a system wide commitment to enduring training.



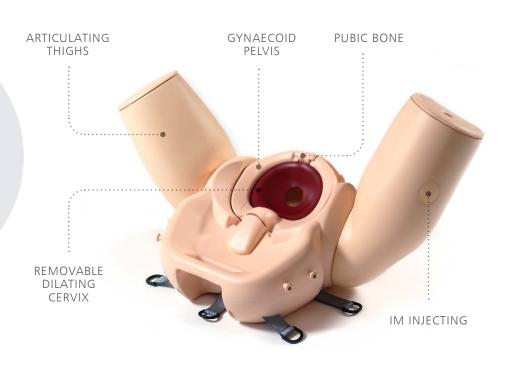




Learning has never been more lifelike limbsandthings.com

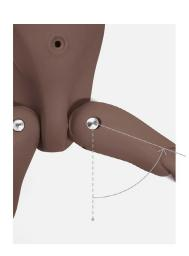
STANDARD & ADVANCED BIRTHING SIMULATOR - PROMPT FLEX ARE STAND-ALONE TASK TRAINERS THAT CONTAIN A BIRTHING MOTHER & BABY WITH KEY ANATOMICAL FEATURES

The **Birthing Mother** features include a gynaecoid pelvis, flexible birthing canal, dilating cervix, a soft realistic pelvic floor and articulating thighs.



The **Enhanced Baby** has a realistic range of articulation in the shoulder and hip joints, as well as flexion at the thoracolumbar region.







* Standard only

Using PROMPT in conjunction with effective professional training, reports show:



- 50% Reduction on brain injury
- 45% Reduction in school-aged cerebral palsy
- Reduction in maternal deaths

Source: https://www.promptmaternity.org/publications

Birthing Simulator - PROMPT Flex - Standard

80100

80200

A modular design birthing simulator allowing for numerous training scenarios.

Used either for stand-alone training or integrated into hybrid simulation, it is an ideal training solution for all skills relating to routine and difficult deliveries.

Birthing Simulator - PROMPT Flex - Advanced

80106

80206

Incorporates wireless force monitoring where force applied to the baby's head is measured during a shoulder dystocia drill. Includes an app with inbuilt scenarios allowing monitoring and recording of force, interventions made and time taken to deliver the baby.



Tablet not included Download app at <u>limbsandthings.com</u>

QUALITIES

ANATOMY

- Birth canal and cervix
- Ischial spines and pubic bone
- Gynaecoid pelvis
- Articulating thighs
- IM injecting
- Fully articulated baby with detachable umbilical cord and placenta
- Baby includes clavicles, fontanelles and flexible head

KEY FEATURES

- Improved and more realistic pelvic floor
- Articulating thighs for McRoberts procedure
- Stretchable perineum
- Soft flexible birthing canal
- Additional modules to extend learning
- Optional lower legs for extended realism
- Optional wireless force monitoring for training in shoulder dystocia management

SAFETY

• Latex free

CLEANING & CARE

• Skin is washable using soap and water





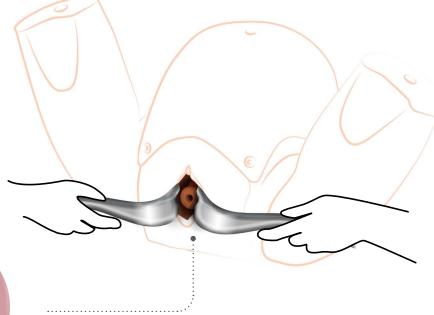
CKILIC	80100	80106
	80200	80206
Communication & team work skills (SP)	/	/
 Normal 	✓	✓
• Breech	✓	✓
 Shoulder dystocia management 	✓	✓
 Instrumental (forceps & vacuum devices 	/	✓
 Delivery of placenta 	✓	✓
 Cord prolapse 	✓	✓
 Urinary catheter placement 	✓	✓
 IM injection pads 	✓	✓
 Force feedback of baby's head 	×	✓
 App with scenarios & force monitoring 	×	✓


	80100	80106
WHAT'S INCLUDED	80200	80206
Birthing Mother (+Upper Legs)	✓	✓
Standard Baby	✓	×
Wireless Force Monitoring Baby	×	✓
Placenta	/	/
Abdomen for PROMPT Flex	✓	✓
Perineum and Birth Canal	/	/
Bed Straps	✓	✓
Lubricant	/	/
Wheeled Carry Case	_/	✓

80280

This module is the ideal tool for trainees looking to develop the skills of elective and emergency cervical cerclage.

The easy to use design offers realistic movement of the cervix down the vaginal vault, enabling trainees to place the cerclage as high up the cervix as possible, which supports the learning of the McDonald technique.







Emergency





- Management of cervical incompetence
- Elective cerclage
- Emergency (or rescue) cerclage
- McDonald cerclage technique

QUALITIES

REALISM

- Realistic representation of a dilating cervix with presenting amniotic sac for emergency procedures
- Restrictive space within the vagina to perform the procedure as in life

KEY FEATURES

- Detachable cervix to allow for repeated training in both elective and emergency cerclage procedures
- The detachable OS provides instant feedback to the trainee
- Fluid filled amniotic sac replicates bulging membranes for emergency procedures

VERSATILITY

- Allows for the practice of both elective and emergency cervical cerclage
- Can be quickly and easily fitted into PROMPT Flex

SAFETY

• Main product is latex free however Amniotic Sacs provided contain latex



Developed in collaboration with:

- Dr Graham Tydeman, Consultant Obstetrician and Inventor, NHS Fife
- Professor Andrew Shennan OBE and Professor Annette Briley, Guy's and St. Thomas' NHS Foundation Trust



WHAT'S INCLUDED

Cervical Cerclage Frame

Cervical Cerclage Vagina

Cervical Cerclage Elective OS (x5)

Cervical Cerclage Emergency OS (x5)

Cervical Cerclage Amniotic Sacs (x5)

Cervical Cerclage Fluid System Cervical Cerclage Perineum

80202

Allows for training in assessment of both the latent and active first stages of labour.

This versatile module is an optional add-on to the PROMPT Flex Standard or Advanced.



Ideal for midwifery training.













Fetal station adjustment (-3 to +3)

Cervical Dilation (1-10cm)

QUALITIES

REALISM

 Realistic representation of cervixes, including anterior lip, and presenting parts in soft birth canal, with palpable ischial spines

KEY FEATURES

- Inserts to represent early labour cervixes effacement, dilation and ripeness in line with Bishop's scoring
- Positioning mechanism allows adjustment of station, dilation and tilt without removal from the simulator
- Dynamic positioning mechanism allows adjustment of dilation in active labour
- Markers allow tutor to read positioning in situ
- Numerous presenting part inserts including
 - flexed
 - deflexed
 - brow
 - face
 - breech
 - caput and moulding

VERSATILITY

• Presenting parts and cervix can be set up outside the model for demonstration, then placed inside for examination

SAFETY

• Latex free

SKILLS

- Assessment and Bishop's scoring of:
 - Cervical dilation (1-10cm)
 - Cervical effacement (0-100%)
 - Cervical ripeness/consistency (soft, medium, hard)
 - Cervical position (anterior, mid, posterior)
 - Fetal station (-3 to +3)
- Assessment of and artificial rupture of membranes
- Assessment of presenting part flexed, deflexed, brow, face, breech, caput and moulding and caput formation

WHAT'S INCLUDED

Perineum

Pelvic Ring

Static Rig

Dynamic Rig

Set of 7 Latent Labour Cervixes

Dynamic Cervix

Set of 5 Presenting Parts

Set of 2 Difficult Labour Heads

Amniotic Membrane Set

Set of 3 Caputs (x2)

80410

This module has been developed to work with PROMPT Flex for the practice instrumental delivery procedures using both ventouse and forceps deliveries.

An innovative design allows the ventouse to realistically adhere to the baby's skin, while inserts within the uterus allow for forceps to be inserted and remain in place while the second blade is positioned and gives a realistic level of resistance whilst delivering the baby.







QUALITIES

REALISM

- Forceps are retained in place once inserted
- Realistic suction when attaching a ventouse
- Realistic resistance when delivering the baby

KEY FEATURES

- Tested with a wide range of instruments used during an assisted birth
- The perineum and inserts are designed specifically to give a realistic resistance during delivery
- Additional Baby Mask allows for successful suction when using a vacuum device
- Uterus holds the Baby module in the correct positioning, allowing for "hand's free" training can be used for both cephalic and breech deliveries

VERSATILITY

- This module is compatible with the PROMPT Flex Birthing Simulators, PROMPT Flex Baby models and Birthing Mother base units
- Allows for training in operative vaginal births, including: forceps delivery, ventouse delivery (Kiwi™ cup), breech delivery with Pipers forceps

SAFETY

• This product is latex free

SKILLS

- Direct cephalic delivery with the use of both forceps and ventouse
- Forceps Classical style (Simpson, Elliot, Tucker Mc-Lane etc.)
- Ventouse (Kiwi[™] Cup)
- Breech delivery (Pipers forceps)
- Rotational delivery (Kiellands, Kiwi[™] cup)
- Other devices (OdonAssist[™])
- Teamwork and human factors training in Assisted Vaginal Birth

WHAT'S INCLUDED

Uterus for AVB

Perineum for AVB

Baby Mask for AVB

Foam Inserts for AVB

Foam Uterus Support

80400

Ideal for practising the necessary skills required when performing both routine and complex caesarean section. Trainees can have exposure to delivering a difficult baby such as an impacted fetal head (IFH), or a transverse lie.

A pre-incised abdomen allows for repeated delivery practice to help improve confidence and familiarity of manoeuvres.





The module can be used to practise any of the following methods of delivering a deeply impacted fetal head:

- Manual cephalic extraction manoeuvres
- Vaginal push up
- Reverse breech extraction (pull technique)
- Patwardhan's technique
- Use of a fetal pillow



QUALITIES

REALISM

- Abdominal skin has realistic appearance, fat layer and feel of at-term abdomen
- Realistic feel of uterus interior during delivery
- Head and shoulders present at realistic level in relation to the uterine incision

KEY FEATURES

- Uterus holds baby firmly in position for cephalic, breech and transverse presentations
- Fundal pressure can be applied to aid delivery of the baby for IFH manoeuvres
- Pre-incised skin allows easy repeat delivery practice
- Realistically mimics the restrictive space of the pelvic inlet for IFH manoeuvres
- Accommodates retraction using metal, plastic or rubber retractors

VERSATILITY

• Allows for training in routine and complex caesarean section at full dilation

SAFFTY

• Latex free

SKILLS

- Cephalic and breech delivery
- C-section at full dilation:
 - Head disimpaction using vaginal push methods
 - Use of balloon disimpacting device
 - Reverse breech extraction
 - Patwardhan's techniques
- Transverse lie
- Instrument assisted C-section delivery
- Delivery of the placenta for routine c-sections
- Teamwork and human factors training in emergency C-section

WHAT'S INCLUDED

Perineum

Uterus for Caesarean Section Module

Impacted Fetal Head Uterus

Pre-incised Delivery Skin

Cervix for Caesarean Section Module

Foam Uterus Support

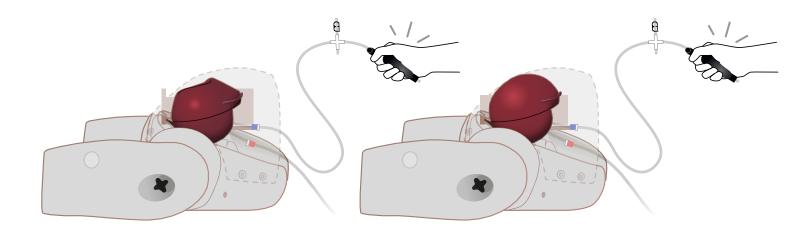
Pelvic Floor

80201

This module is an optional add-on for the Standard or Advanced Birthing Simulators.

It allows training in the management of post-partum bleeding, and offers a realistic simulation of an atonic and contracting uterus.





QUALITIES

REALISM

• Atonic uterus can simulate contraction on fundal massage

KEY FEATURES

- Blood loss of up to 2 litres can be simulated
- Air bulbs are used to stimulate blood flow and control atonic state of the uterus

VERSATILITY

• Can be quickly and easily fitted into the birthing mother to allow simulation of situations where bleeding occurs directly after delivery

SKILLS

- Management of postpartum bleeding:
 - Fundal massage
 - Bi-manual compression
 - Haemostatic balloon insertion and management
- Communication skills with mother when used with Simulated Patient
- Intramuscular injection
- Estimating blood loss




WHAT'S INCLUDED

PPH Uterus Assembly - PROMPT Flex

Concentrated Venous Blood - Starter Pack (x2)

PPH Blood Container - PROMPT Flex



The Clean Bleed™ Mat is independent of any training system and can be used alongside both simple and complex training models (as well as simulated patients) for use in simulation.







Mediolateral Perineal Repair Trainer



Midline Perineal Repair Trainer



This model allows trainees to learn the suturing techniques for repairing a 2nd degree perineal laceration. The fabric construction can accommodate repeated early learning training ideal for skill acquisition.

QUALITIES

ANATOMY

• Hymenal remnants, vaginal mucosa, perineal skin, perineal dermis, perineal muscles and palpable anal sphincter

KEY FEATURES

- Anatomically accurate, key anatomical layers can be sutured
- Illustration pack representing each degree of perineal trauma to aid identification of key landmarks and internal anatomy
- Durable insert

VERSATILITY

- Can be used alongside PROMPT Flex by placing in front of the birthing mother to add further realism
- Quick and easy to set up
- Clamps provided to secure trainer to benchtop
- Compact and portable
- Available in either Midline or Mediolateral presentation for regional variation

SKILLS

- Recognition of internal anatomy
- Tissue handling
- Classification of injury
- Repair of a lacerated perineum

WHAT'S INCLUDED

Midline Repair Pads (x2) **OR** Mediolateral Repair Pads (x2)

Perineal Repair Stand with Clamps

Perineal Repair Block Loading Frame

Perineal Repair Illustration Pack

Anal Sphincter Repair Trainer



This model allows trainees to learn how to repair a 4th degree obstetric anal sphincter injury (OASI). A stand accommodates one anal sphincter repair block.

SKILLS

- Recognition of internal anatomy
- Tissue handling
- End-to-end repair of the external anal sphincter
- Overlap repair of the external anal sphincter
- Repair of the internal anal sphincter and anal mucosa

QUALITIES

ANATOMY

 Hymenal remnants, vaginal mucosa, perineal skin, perineal muscles, external anal sphincter, internal anal sphincter, anal mucosa and pararectal fat

REALISM

• Soft skin with a similar drag and strength to human skin

KEY FEATURES

- Anatomically accurate, all key anatomical layers can be sutured
- Illustration pack representing each degree of perineal trauma to aid identification of key landmarks and internal anatomy

VERSATILITY

- Can be used alongside PROMPT Flex by placing in front of it to add further realism to the simulation
- Quick and easy to set up
- Clamps provided to secure trainer to benchtop
- Compact and portable

WHAT'S INCLUDED

Anal Sphincter Repair Block (x2)

Perineal Repair Stand with Clamps

Perineal Repair Block loading frame

Perineal Repair Illustration Pack

Water Based Lubricant

Episiotomy Trainer



This cost effective model is designed to be used with the Perineal Stand in a classroom setting to ensure acquisition of confidence in the training of episiotomy.

It offers repeatable training and contains an illustration pack that supports trainees in gaining confidence in performing this procedure.

SKILLS

- Identification of fontanelles
- Handling of a stretched perineum
- Reducing the risk of damaging the baby or mother
- Infiltration of perineum prior to episiotomy
- Performance of mediolateral or midline episiotomy
- Use of instruments

QUALITIES

REALISM

• Realistic representation of tissue to represent a stretched perineum

KEY FEATURES

- Baby head has realistic look and feel, providing landmarks and appropriate tactile response when inserting fingers to guard the baby's head
- Repair tape increases the longevity of the episiotomy pad, allowing for multiple uses per pad
- Illustration pack to help trainees get familiarised with key landmarks and where to place the cut

WHAT'S INCLUDED

Episiotomy Incision Pad (x2)

Perineal Repair Stand with Clamps

Episiotomy Repair Tape (x24)

Episiotomy Baby Head

Episiotomy Illustration Pack

PROMPT FLEX RANGE

OVERVIEW

	Light	Dark
Birthing Simulator - PROMPT Flex - Standard	80100	80200
Birthing Simulator - PROMPT Flex - Advanced	80106	80206
Cervical Cerclage Module (CCM) - PROMPT Flex	80180	80280
Cervical Dilatation & Effacement Module (CD&E) - PROMPT Flex	80102	80202
Assisted Vaginal Birth Module (AVB) - PROMPT Flex	80310	80410
Enhanced Caesarean Section Module (ECSM) - PROMPT Flex	80300	80400
Postpartum Haemorrhage Module - PROMPT Flex	80101	80201
Midline Perineal Repair Trainer	61140	61150
Mediolateral Perineal Repair Trainer	61141	61151
Anal Sphincter Repair Trainer	61102	61122
Episiotomy Trainer	61119	61139

PROMPT FLEX Range works with:

Clean Bleed™ Mat	70400
------------------	-------







INT V.12 May 2023

Limbs & Things

Sussex Street, Bristol, BS2 ORA, UK E: gbsales@limbsandthings.com T: +44 (0)117 311 0500



