

USER GUIDE





MEDIOLATERAL PERINEAL REPAIR TRAINER

This product is available in light and dark skin tones

61141

61151

FOR MORE SKILLS TRAINING PRODUCTS VISIT

limbsandthings.com

INDEX

PACKAGE SUPPLIED	3
SAFETY & CLEANING INSTRUCTIONS	4
SET UP	5
SECURING THE STAND	5
• FITTING PERINEAL REPAIR PAD ON TO THE STAND	6
CARE & MAINTENANCE	8

TAKE A LOOK AT OUR **VIDEO**

VISIT THE WEBSITE limbsandthings.com

OR YOUTUBE CHANNEL youtube.com/limbsandthings





PACKAGE SUPPLIED

Mediolateral Perineal Repair Pad (x2)

61146 61156



Perineal Repair Illustration Pack

61132



Perineal Repair Stand with Clamps

61129



Perineal Repair Block Loading Handle



YOU'LL NEED (NOT SUPPLIED)

Sutures



Forceps & Relevant Instruments





READ THE SAFETY INSTRUCTIONS CAREFULLY BEFORE USING YOUR PERINEAL REPAIR TRAINER

DO's



Follow all instructions. Keep these instructions. Heed all warnings.

Wear gloves at all times and remove all jewellery items. Sharp surfaces such as finger nails and rings can lead to damage of silicone parts.



Handle with care. The silicone is soft and can mark easily.

Remove sutures upon completing a repair. Great care must be taken to ensure that the pad itself isn't damaged. We recommend using small sharp scissors to remove sutures.



DON'Ts



Do not install near any heat sources, do not expose the product to flames or use near naked flame sources. Do not use flammable solvents near or on this product.

Do not use any attachments other than those supplied by the manufacturer.





Do not disassemble the product or attempt to repair a faulty unit, please return the product to Limbs & Things for assessment and repair.

Do not allow young children to use this product.

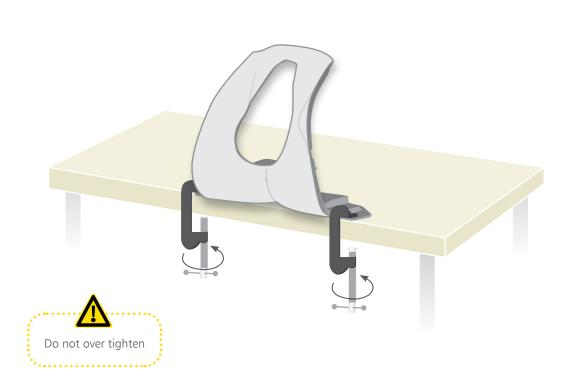


TRANSPORTATION

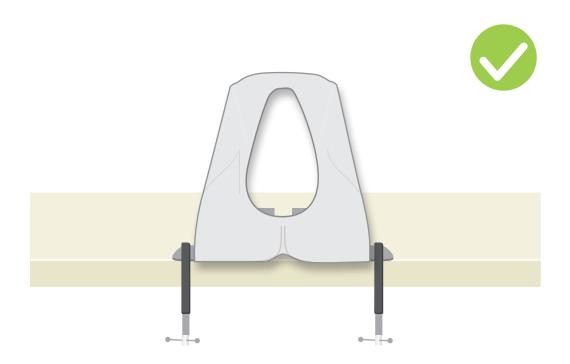


Always ensure that the product is properly packed and secured during transportation and storage in order to prevent personal injury or damage to the product.

1



2



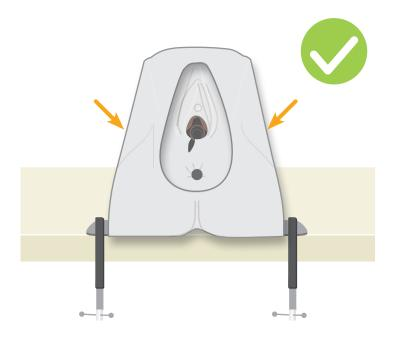
1



7



3



CARE & MANTENANCE







Clean with a damp cloth

Notes Notes			



MIDLINE PERINEAL REPAIR PAD (x2)

61145

61155



ANAL SPHINCTER REPAIR BLOCK (x2)

61107

61127





EPISIOTOMY TRAINER MODULE



STAND NOT INCLUDED



Part No: 965-541

Issue 02, January 2023 © 2023 Limbs & Things